



# **Measurement of Lamp Circuit Power for Luminaire**

For

AOK LED Light Company Limited
Building 1, ST George's Science and Technology Industrial Park, Shajin Street,
Shenzhen, China

Test model: AOK-110WiC

This Report Concerns: Equipment Type:

Compiled by: Herry He

**Report No:** R2DG170310050-03

**Test Date:** 2017-05-11

IES LM-79-08

**Test Standard** 

IEC 62301:2011

IPART Lighting Equipment Requirements – Commercial

Lighting V2.0

Reference IPART Lighting Requirements - Home Energy Efficiency

Retrofits Method V1.1

VEET -Version 3.2 – 1 April 2017 (Reference: C/13/28223)

**Approved By:** Daniel Duan

**Test location:** Bay Area Compliance Laboratories Corp. (Dongguan)

No.69, Pulongcun, Puxinhu Industry Area, Tangxia,

Dongguan, Guangdong, China

**Note:** The test data was only valid for the test sample(s). This test report is prepared for the customer shown above and for the specific product described herein. It must not be duplicated or used in part without prior written consent from Bay Area Compliance Laboratories Corp. (Dongguan).

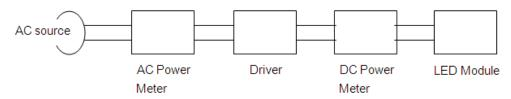


## **Measurement of Lamp Circuit Power for Luminaire**

### **TEST PROCEDURE**

- 1. Set up the test circuit according to the test circuit diagram below;
- 2. Adjust the AC source to 220V/50Hz and operated for at least 30 minutes;
- 3. Read the input data(current, wattage and power factor) from the Ac power meter and the output data from the d.c. power meter(voltage, current, wattage);
- 4. Adjust the AC source to 230V/50Hz and operated for at least 30 minutes and repeat step three;
- 5. Adjust the AC source to 240V/50Hz and operated for at least 30 minutes and repeat step three;

#### **TEST CIRCUIT DIAGRAM:**



**TEST AMBIENT**: <u>50.0℃</u>, <u>50%RH</u>

For model AOK-110WiC , the lamp output were allowed to be stable conditions before measurements were taken.

#### **TEST EQUIPMENT LIST:**

Equipment	Model No.	Manufacturer	Serial No.	Last Cal	Cal Due
Description			'		
AC Power supply	HPA1103	HPC	3393	2016-05-18	2017-05-18
AC Power meter	WT210	YOKOGAWA	91GC34404	2017-03-02	2018-03-01
AC Power meter	AN8721P	Ainuo	118706019	2016-12-05	2017-12-04
Stop watch	PC396	Shenzhen hbtimer	N/A	2017-03-05	2018-03-04



## **GENERAL PRODUCT INFORMATION:**

AOK LED Light Company Limited 's product in this report is LED Canopy Light. Test model is AOK-110WiC and It has three types of mounting bracket (See Annex A) The product with driver model No. HLG-120H-48, rated input 100-240Vac, 110W. Details as below:

Models	Description	Safety Class	Brand Name	
AOK-110WiC	LED Canopy Light	1	AOK	

Manufacturer:	AOK LED Light Company Limited
Manufacturer	Building 1, ST George's Science and Technology Industrial Park, Shajin Street,
address:	Shenzhen,China

#### **TEST DATA:**

Test Mode	el:	AOK-110	WiC				
Sample No.		1#	A				
		Input			Output		
Voltage (V)	Frequency (Hz)	Current (A)	Wattage (W)	Power factor	Voltage (V)	Current (A)	Wattage (W)
220	50	0.530	113.4	0.97	41.61	2.551	106.1
230	50	0.508	113.2	0.97	41.52	2.552	105.9
240	50	0.489	113.1	0.96	41.52	2.552	106.0



## Annex A-EUT photos

1.The top view of model AOK-110WiC (The first type)



2.The back view of model AOK-110WiC (The first type)





3.The top view of model AOK-110WiC (The second type)



4. The back view of model AOK-110WiC (The second type)




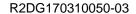


5.The top view of model AOK-110WiC (The third type)



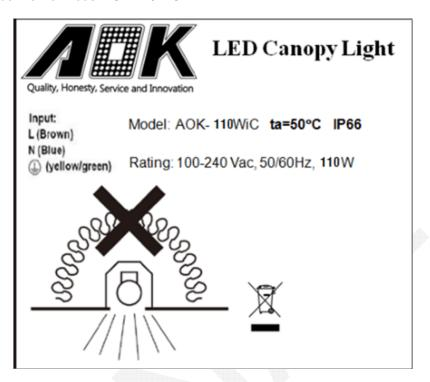
6.The back view of model AOK-110WiC (The third type)







7. The product label view of model AOK-110WiC



8. The driver label view of model AOK-110WiC



\*\*\*End of report\*\*\*